

# MATERIALS AND ACCESSORIES FOR ELEVATOR CAR INTERIORS

This catalog presents our full selection of elevator car interior materials and accessories

All the options included in our offering are designed to be both visually appealing and functional. This catalog also includes accessories for ensuring compliance with elevator accessibility and vandal-resistance codes.

The materials and accessories presented in this catalog are available for KONE MonoSpace® 500 DX, KONE MonoSpace® 700 DX, KONE MiniSpace™ DX, and KONE TranSys™ DX Passenger.

Wall finishes	3
Glass and mirror combinations	4
Standard mirrors	5
Door finishes	5
Floor finishes	6
Ceilings	6
Handrails	7
Skirting	7
Buffer rails	7
Seats	7
Tenant directories and media screens	7

Whatever type of building you're developing, we have a solution to fit your design, budget, and building-use requirements.



# **BUILD SMARTER**

Take advantage of our new planning tools to help you save time, make the right decisions, and plan your elevator car interior down to the very last detail.



# KONE CAR DESIGNER

Check out our themed design directions or create your own unique car interior by combining materials, lighting, and accessories, then bring your vision to life with 3D modeling.

# KONE CAR DESIGNER MOBILE APP

Bring your elevator car designs to life with immersive virtual, mixed, and augmented reality experiences to use in client showcases.

# BUILD GREENER Ø

Materials are compliant with LEED low-emitting materials, BREEAM indoor air quality and WELL material precondition requirements.

# TRY OUR PLANNING TOOLS

www.kone.com



METALLIC

LAMINATE

# ATTRACTIVE, DURABLE WALL FINISHES

Our specialized anti-stain, anti-fingerprint coating helps keep colored stainless steel surfaces looking as good as new by preventing staining and making fingerprints less visible.

# **STEEL**

# PAINTED STEEL



# **BRUSHED STAINLESS STEEL**



### ECO ETCHED STAINLESS STEEL



# MIRROR-POLISHED STAINLESS STEEL

Murano Mirror




Vegas Gold

# ZINC-COATED STEEL

or decorative


panels



SS7 Satin Steel (Anti-fingerprint)

SATIN STEEL

### TEXTURED STAINLESS STFFI



### Note:

- \* Available only for KONE MonoSpace® 700 DX and KONE TranSys™ DX Passenger
- E Extended lead time

Our innovative new smart-surface laminates make it easier than ever to keep your elevator clean and looking its best, with a built-in antimicrobial surface and superb resistance to stains, abrasion, and scratches. Any small scratches on the surface can be "healed".

# LAMINATE

# SMART-SURFACE LAMINATE



# 3D LAMINATE



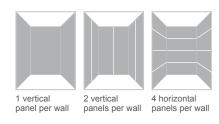
L215 L216 L200 Aqua Black Windwall White Oriental Gold

# STANDARD LAMINATE



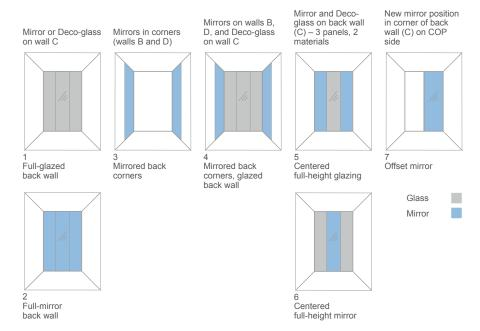
### WOOD AND STONE-LIKE LAMINATE





# DECORATIVE GLASS AND MIRROR COMBINATIONS

Complement your car design with decorative glass and mirror elements, including solid colors, digitally printed graphics, and colored mirrors.



### PAINTED GLASS



# DIGITALLY PRINTED **GLASS**



# **TRANSPARENT GLASS**




WALL MIRROR





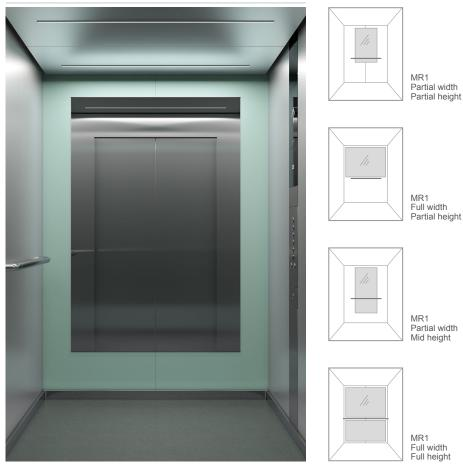
Dark Silver



# STANDARD MIRRORS

Mirrors are a great way to add a feeling of space and reflect key design elements inside the car.

# WALL MIRROR



### WIDE ANGLE MIRROR

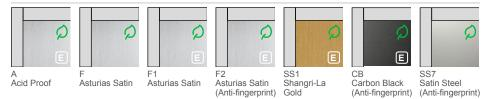


Wide Angle Mirror compliant with

# **DOOR FINISHES**

Create a seamless look and feel by matching the elevator door finish with the car interior and landing entrances.

# **BRUSHED STAINLESS STEEL**



### PAINTED STEEL



# ZINC-COATED STEEL



decorative panels

Front

# MIRROR POLISHED STAINLESS STEEL

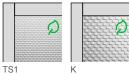


Murano Mirror

Narrow frame

Frame

# **TEXTURED STEEL**



Scottish Quad Flemish Linen

# **ETCHED** STAINLESS STEEL



ES10 Circulus



TW1 Glass

**GLASS** 

Note: Availablity varies according to door type and product.

Availability varies according to door type and product.
Finishings available for:
KES 100 base duty: TW1, F, SS1, K, TS1, Z, RALxx
KES 201 and KES 202 base duty: P51, P61, P63, F, K, TS1, Z
KES 600 mid duty: P51, P63, TW1, F, F1, H, SS1, K, TS1, CB, Z, RALxx KES 800 high duty: All above finishes

E Extended lead time

# **FLOORS**

There are several flooring options to choose from, including composite stone for long-lasting durability even under heavy use.

# RUBBER



### COMPOSITE STONE / CERAMIC



Gray Granite



### STEEL



Chequered steel Stainless steel

# METAL



Raw surface for local finishing

LOCAL FLOORING

### E Extended lead time

# **CEILINGS**

Our extensive range of ceilings is complemented by attractive lighting suitable for different environments.

### INTEGRATED CEILINGS



Finish: Cottongrass White (P63) Asturias Satin (F) Only for MonoSpace® DX 700



Cottongrass White (P63) Asturias Satin (F) Only for MonoSpace® DX 500



Finish: Cottongrass White (P63) Asturias Satin (F) Only for MonoSpace® DX 500

# SUSPENDED CEILINGS



CL151 (E) Murano Mirror (H) Finish: Shangri-La Gold (SS1) Lighting: LED panel

CL80 / CL80V \*

CL96 / CL96V \*

Lighting: LED PCB

Finish:

Lighting: LED spots

Cottongrass White (P63)

Cottongrass White (P63)

Asturias Satin (F)

Asturias Satin (F)



CL182 E Cottongrass White (P63) Finish: Asturias Satin (F) Murano Mirror (H) Shangri-La Gold (SS1) Carbon Black (CB) Lighting: LED spots & LED bar



CL195 E Cottongrass White (P63) Lighting: 3D design ceiling LED spots & LED bar



CL196 E Cottongrass White (P63) Finish: Asturias Satin (F) Murano Mirror (H) Carbon Black (CB) Lighting: LED spots & LED bar



Asturias Satin (F) Murano Mirror (H) Lighting: Directed LED Spots



Cottongrass White (P63) Colored spot reflector in white, yellow, or blue



\* CL80V, CL96V, and LF1V available only in F Asturias Satin Brushed Stainless Steel

E Extended lead time

# **FINISHES**

**ENERGY-SAVING CAR LIGHTING** KONE elevators are equipped with

modern fluorescent tubes and LED lights that can last up to 10 times longer and use up to 80% less energy

than conventional lighting solutions.



P63 Cottongrass White Painted Steel



Asturias Satin **Brushed Stainless** Steel



Murano Mirror Polished Stainless Steel



CB Carbon Black Brushed Stainless Steel (Anti-fingerprint)



SS1 Shangri-La Gold Brushed Stainless Steel



Cottongrass White (P63)

Asturias Satin (F)

CL80 FFL/FF

Lighting: LED spots

CL96 FFL/FF Cottongrass White (P63) Asturias Satin (F) Lighting: LED PCB



Asturias Satin (F)

Lighting: LED spots (black)

Carbon Black(CB)

CL81

CL109 Cottongrass White (P63) Finish: Asturias Satin (F) Lighting: LED PCB

Not available for KONE MonoSpace® 500 DX

# **ACCESSORIES**

Add the finishing touches with our wide range of accessories, including handrails with an antimicrobial coating that improve elevator hygiene by helping to prevent the spread of germs.

# **HANDRAILS**





HR81-HR81TR F. SS1. P70



fixings



LBE (black)



HR64-HR64TR F. SS1, P70. EN81-70 compliant



EN81-71 Cat 2 compliant Only for MonoSpace® DX 700



H64 and HR81 available in continuous version (HR64TR and HR81TR)

# **FINISHES**



Asturias Satin Brushed Stainless Steel



E



SS1 Shangri-La Gold Brushed Stainless Steel

# TENANT DIRECTORIES AND **MEDIA SCREENS**

# TENANT DIRECTORIES



Materials: Brushed stainless steel base Tempered glass door Brushed or polished aluminum

The tenant directory is completely customizable and can be easily updated according to your needs.

Directories can be installed either vertically or horizontally.

Sizes:





TD4 \*

# SKIRTING



F - Asturias Satin F1 - Asturias Satin \* A - Acid Proof \*



WDO - Blackened Oak

with brushed stainless steel

SS1 - Shangri-La Gold





CB - Carbon Black (Anti-fingerprint) \*\*



Note: Skirting is mandatory for KONE MonoSpace® 700 DX and
KONE TranSys™ DX Passenger
In KONE MonoSpace® 500 DX skirting is mandatory with a laminate wall or stone flooring.

- \* Only for KONE MonoSpace® 700 DX and KONE TranSys™ DX Passenger

  \*\* Only for KONE MonoSpace® 500 DX with
- standard car size

E Extended lead time

# KONE MEDIASCREENS



15" LCD display Surface mounted

Semi-flush mount available for MonoSpace 700 DX

MediaScreens take the pain out of communicating with tenants and other users of buildings. The screens are installed on the elevator wall and come with the online KONE Information 300 service, a powerful and easy-to-use solution for sharing and scheduling content. Please ask your KONE representative for further details.

# **BUFFER RAILS**



TS - Flemish Linen E



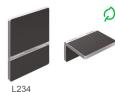
L236 - Natural Oak E



L239 - Blackened Oak

# SEATS

Granite Grav



E Extended lead time



KONE provides innovative and eco-efficient solutions for elevators, escalators, automatic building doors and the systems that integrate them with today's intelligent buildings.

We support our customers every step of the way; from design, manufacturing and installation to maintenance and modernization. KONE is a global leader in helping our customers manage the smooth flow of people and goods throughout their buildings.

Our commitment to customers is present in all KONE solutions. This makes us a reliable partner throughout the life cycle of the building. We challenge the conventional wisdom of the industry. We are fast, flexible, and we have a well-deserved reputation as a technology leader, with such innovations as KONE MonoSpace® DX, KONE NanoSpace™ and KONE UltraRope®.

KONE employs close to 57,000 dedicated experts to serve you globally and locally.

# KONE CORPORATION

# Corporate offices

Keilasatama 3 P.O. Box 7 FI-02151 Espoo Finland Tel. +358 (0)204 751

www.kone.com

This publication is for general informational purposes only and we reserve the right at any time to alter the product design and specifications. No statement this publication contains shall be construed as a warranty or condition, express or implied, as to any product, its fitness for any particular purpose, merchantability, quality or representation of the terms of any purchase agreement. Minor differences between printed and actual colors may exist. KONE MonoSpace® DX, KONE EcoDisc®, KONE Care® and People Flow® are registered trademarks of KONE Corporation. Copyright © 2019 KONE Corporation.